How safe did people feel in their neighbourhood?

Perceptions of crime in 2014



72% of people felt safe alone in their neighbourhood after dark


Includes people who said they felt 'very safe' and 'fairly safe'

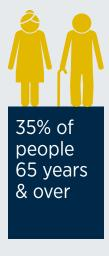


▲ UP FROM 65% IN 2009

Who felt safe alone in their neighbourhood after dark?

Includes people who said they felt 'very safe' and 'fairly safe'









Who felt unsafe in their neighbourhood after dark?

Includes people who said they felt 'very unsafe' and 'a bit unsafe'

MOJ0116.5K_80CT2015



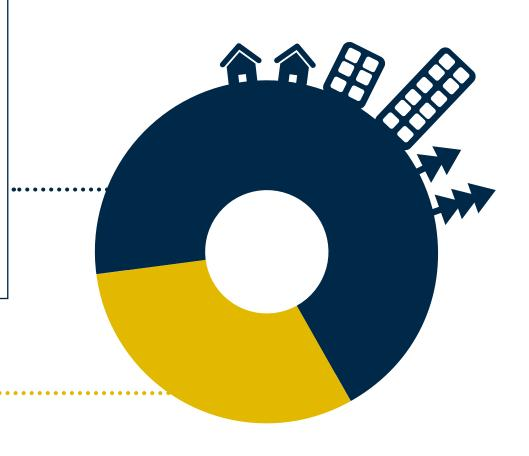
How safe did people think their neighbourhood was?

Perceptions of crime in 2014

69%

of people didn't think there was a crime problem in their neighbourhood

up from 65% in 2009



Of the people who thought there was a crime problem in their neighbourhood:



 around 7 out of 10 people thought burglaries and break-ins were a problem



 around 7 out of 10 people didn't think neighbourhood crime had increased in the last 12 months

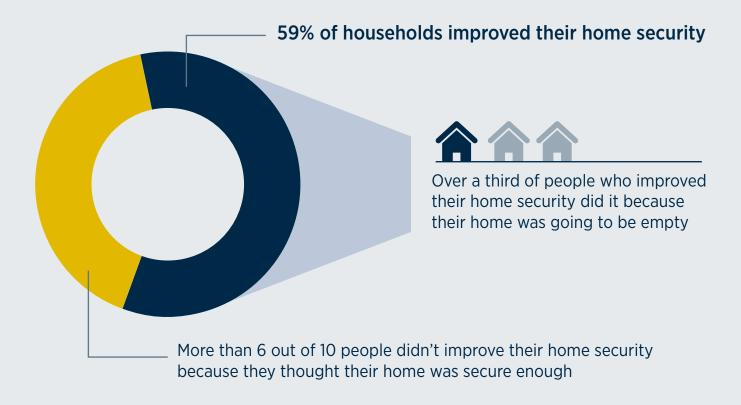
Which crimes were people worried about?

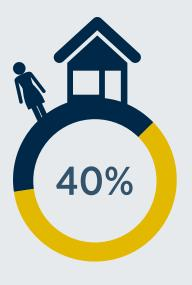
Perceptions of crime in 2014

CRIMES PEOPLE WERE 'VERY' OR 'FAIRLY' WORRIED ABOUT	V SINCE 2009
49% traffic accident by drunk driver	DOWN FROM 58%
49% credit card fraud	DOWN FROM 55%
47% burglary	DOWN FROM 58%
42% vehicle damage or interference	DOWN FROM 53%
37% vehicle theft	DOWN FROM 48%
29% robbery	DOWN FROM 39%
28% assault by strangers	DOWN FROM 37%
23% sexual assault	DOWN FROM 27%
10% assault by people known	DOWN FROM 14%

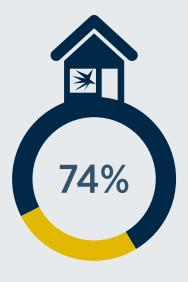
What were people doing to make their homes safer?

Improving home security in 2013





of people asked someone to check their home security while they were away



of people who were burgled in 2013 improved their home security

MOJ0116.5K_80CT2015